Technical data sheet US 3 support A2

Item number: 6342405





Suspended support (U profile) of dimensions 50 x 30 mm with welded head pla-

For fastening to horizontal concrete ceilings and steel girders. For bracket widths of 400 mm or more, or if the bracket is mounted at the end of a suspended support, we recommend the use of the spacer, type DSK 25.

(E | US3

A2

Stainless steel

2B

Bright, treated

Master data

Item number 6342405 Description 1 Support Description 2 with welded head plate Manufacturer OBO Dimension 50x30x400 Colour stainless steel Material Stainless steel Surface Bright, treated Surface standard Smallest sales unit 1 Unit of quantity Piece Weight writ kg/100 pc		
Description 2 with welded head plate Manufacturer OBO Dimension 50x30x400 Colour stainless steel Material Stainless steel Surface Bright, treated Surface standard Smallest sales unit 1 Unit of quantity Piece Weight 71 kg	Item number	6342405
Manufacturer OBO Dimension 50x30x400 Colour stainless steel Material Stainless steel Surface Bright, treated Surface standard Smallest sales unit 1 Unit of quantity Piece Weight 71 kg	Description 1	Support
Dimension 50x30x400 Colour stainless steel Material Stainless steel Surface Bright, treated Surface standard Smallest sales unit 1 Unit of quantity Piece Weight 71 kg	Description 2	with welded head plate
Colour stainless steel Material Stainless steel Surface Bright, treated Surface standard Smallest sales unit 1 Unit of quantity Piece Weight 71 kg	Manufacturer	OBO
Material Stainless steel Surface Bright, treated Surface standard Smallest sales unit 1 Unit of quantity Piece Weight 71 kg	Dimension	50x30x400
Surface Bright, treated Surface standard Smallest sales unit 1 Unit of quantity Piece Weight 71 kg	Colour	stainless steel
Surface standard Smallest sales unit Unit of quantity Piece Weight 71 kg	Material	Stainless steel
Smallest sales unit 1 Unit of quantity Piece Weight 71 kg	Surface	Bright, treated
Unit of quantity Piece Weight 71 kg	Surface standard	
Weight 71 kg	Smallest sales unit	1
- Control of the cont	Unit of quantity	Piece
Weight unit kg/100 pc	Weight	71 kg
regi red po.	Weight unit	kg/100 pc.

Technical data sheet US 3 support A2





Length	400 mm
Width	50 mm
Height	30 mm

Technical data

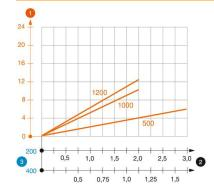
Version for	U profile
Bracket length 200	2.7 kN
Bracket length 400	1.5 kN
Maintain electrical functions	no
Material thickness	2 mm
Maximum tensile load	5 kN

Technical data sheet US 3 support A2



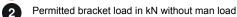


Loads



Load diagram, U support, type US 3 K

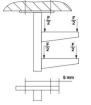
Bending of the end of the suspended support at permitted bracket load



Bracket length in mm

Load curves with support lengths in mm

Characteristic anchor load values for US 3 K suspended support Single-sided load



emgie elaca leaa							
	Max. load [kN]	Max. load [kN]					
	Bracket width [m	Bracket width [mm]					
Anchor type	110%	210	310	410			
BZ3 8x75/0-20	2.18	1.59	1.25	1.02			
BZ3 10x90/0-30	3.05	2.00	1.49	1.18			

Max. total load F = cable weight + cable tray + bracket + suspended support. The tabular values for double-sided loads take the available axis spacing ai = 10 cm into account. The stated values are based on uncracked concrete of compressive strength C20/25. Please comply with the installation conditions of ETA(anchors).